# Exterior






SIDING, B&B, TRIM, BRACKETS, COLUMNS, SOFFIT & FASCIA: SW9172 STUDIO CLAY



BRONZE

PORCH CEILINGS: FRONT DOOR & WEATHERED OAK GARAGE DOOR: SW7048 URBANE





**BRONZE DOOR** HARDWARE FIBERGLASS 6 LITE

FRONT DOOR




FOND DU LAC TAILORED BLEND STONE





WEATHERED WOOD SHINGLES

## Kitchen



**REVWOOD DRIFTWOOD – SAND DUNE** 

Scullery



EARL GREY CABINETS

REVWOOD DRIFTWOOD – SAND DUNE





DRYWALL RANGE HOOD




36" Z-LINE DUAL FUEL RANGE




24" Z-LINE DISHWASHER

24" SHARP MICROWAVE DRAWER


## Owners Bath



# Bath 2



# Bath 3




#### Bath 4



ALLURO PALACE CREAM MOSAIC FLOOR & SHOWER PAN

# Powder



# Laundry



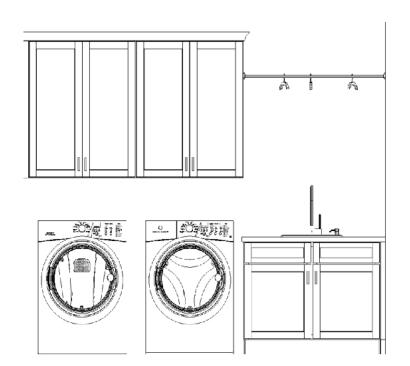
BRASS FLUSH MOUNT FIXTURE






IRISH CREME PAINTED CABINETS

MANHATTAN GRAY QUARTZ COUNTERTOPS





12X24 JUTE LINEN FLOOR TILE STRAIGHT STACKED

# Interior Lighting



# Additional Features



TRIM STYLE INTERIOR FIREPLACE



#### SIDING WRAPPED EXTERIOR FIREPLACE


INTERIOR FIREBOX AND HERRINGBONE

EXTERIOR FIREBOX

# Interior Trim







TRIM ACCENT IN OWNERS' BEDROOM

STAIR DESIGN

INTERIOR DOORS