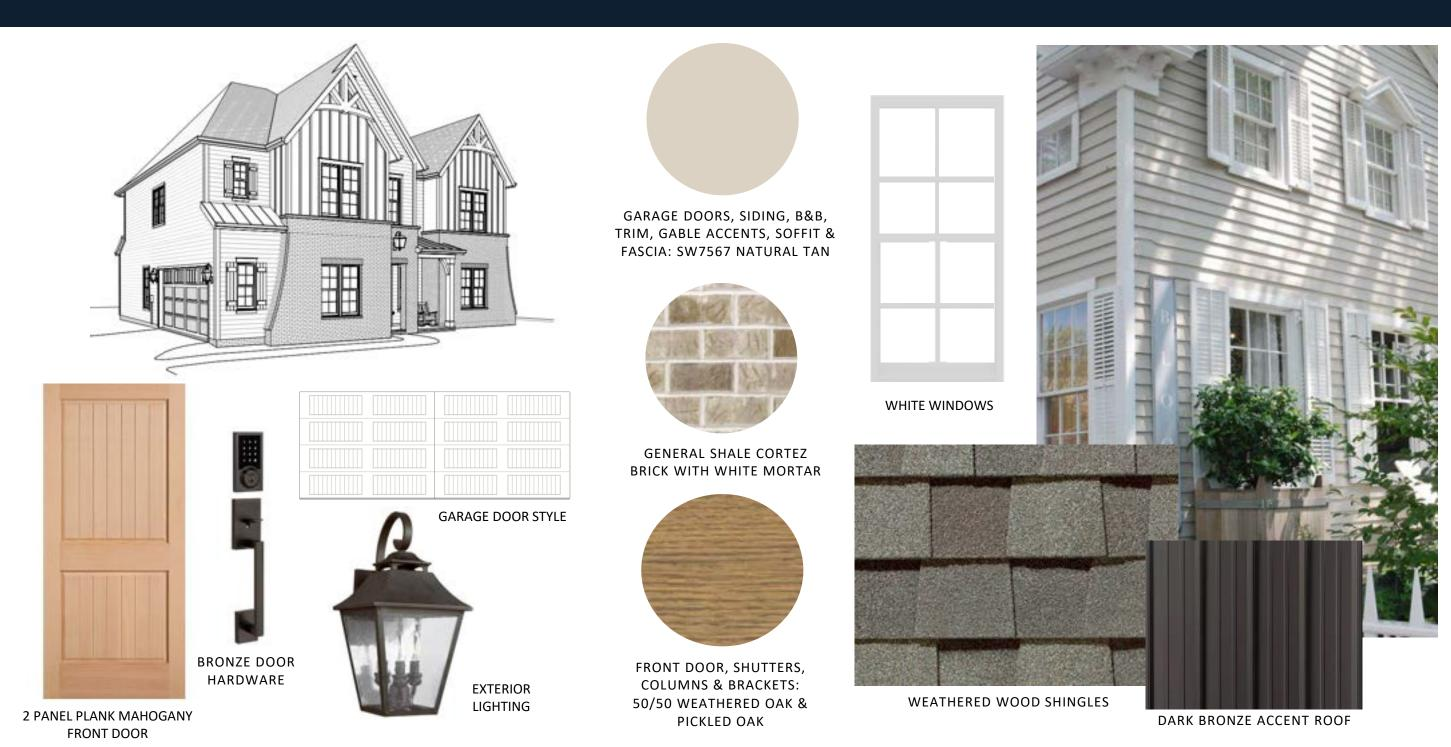





836 AIRLIE WOODS LOT 3 • Design Features

*For visual representation only. Items subject to change based on availability.


Exterior



Kitchen



Scullery



Appliances




36" DRYWALL HOOD

36" DUAL FUEL Z-LINE RANGE

24" SHARP MICROWAVE DRAWER


36" DUAL FUEL Z-LINE RANGE

Owners Bath



12X24 FLOOR TILE

Bath 2




6TH AVENUE WHITE GLOSS 4X12 VERTICAL STACKED SHOWER WALLS



DELTA TRINSIC MATTE BLACK SHOWER FIXTURES


CALACATTA PORCELAIN WHITE HIVE MOSAIC FLOORS & SHOWER PAN

Bath 3




12X24 PEDRA PALAZZO GREY MATTE, STRAIGHT STACKED FLOORS

Powder



TILT DAVID WHITE HEXAGON MOSAIC TILE FLOORS

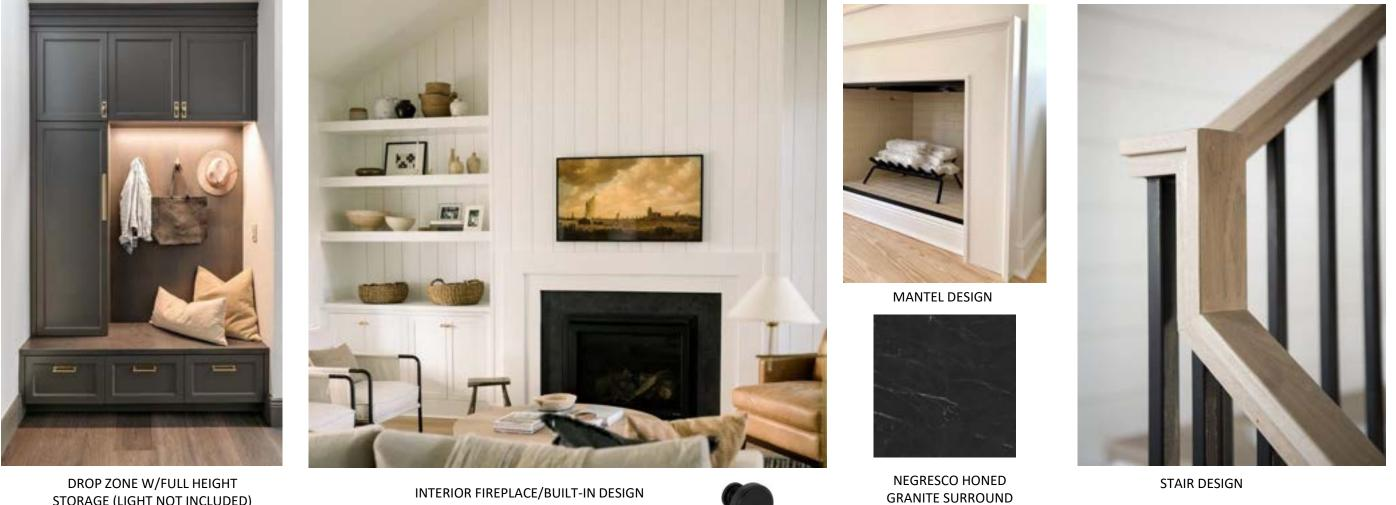
Laundry



Interior Lighting



Additional Features



STORAGE (LIGHT NOT INCLUDED)

Interior Trim

MATTE BLACK DOOR HARDWARE Cg9'-1" Owner's Suite 14'-5"x 17'-0" Clg 10'-1" ONE PANEL INTERIOR DOORS MODERN CASING & BASEBOARDS w/ Tray Clg SW7551 GREEK SW7005 PURE VILLA WALLS WHITE TRIM Cle 9

PAINT GRADE 6" PLANK CEILING INSIDE OWNER'S SUITE TRAY